Portfolio Summary

As of February 28, 2019



27.0%

14.3%

11.0%

10.0%

6.4%

6.2%

4.2%

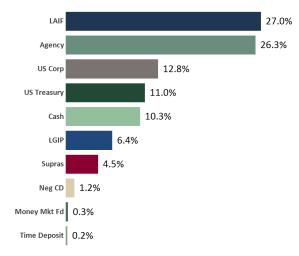
2.0%

81.2%

Account #70006

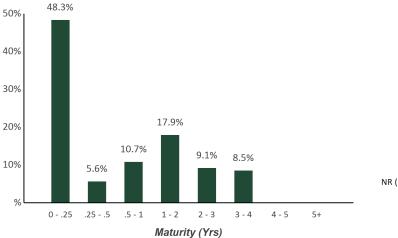
PORTFOLIO CHARACTERISTICS	
Average Modified Duration	0.85
Average Coupon	1.79%
Average Purchase YTM	1.86%
Average Market YTM	2.26%
Average S&P/Moody Rating	AA+/Aa1
Average Final Maturity	0.88 yrs
Average Life	0.87 yrs

SECTOR ALLOCATION



ACCOUNT SUMMARY Beg. Values End Values as of 1/31/19 as of 2/28/19 Market Value 252,996,112 240,424,952 884,182 Accrued Interest 783,043 253,779,155 241,309,134 Total Market Value 402,997 Income Earned 327,284 Cont/WD 254,462,133 241,882,635 Par Book Value 253,966,822 241,400,263 Cost Value 253,796,695 241,217,198

MATURITY DISTRIBUTION



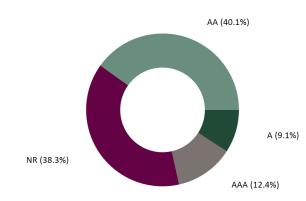
Government of United States Custodial Checking Account CAMP Federal Home Loan Mortgage Corp Federal National Mortgage Assoc Inter-American Dev Bank **Total**

CREDIT QUALITY (S&P)

TOP ISSUERS

Local Agency Investment Fund

Federal Home Loan Bank



Statement of Compliance

As of February 28, 2019



County of Mendocino Consolidated

This portfolio is a consolidation of assets managed by Chandler Asset Management and assets managed internally by Client. Chandler relies on Client to provide accurate information for reporting assets and producing this compliance statement.

Category	Standard	Comment
Municipal Issues	"A" rated category or higher by a NRSRO; 5% per issuer; Include bonds of the County, State of California, any other state, and any local County within the State of California	Complies
Treasury Issues	No limitation	Complies
Agency Issues	25% max per issuer	Complies
Supranationals	"AA" rated category or higher by two NRSROs; 30% maximum; 10% per issuer; Unsubordinated obligations issued by IBRD, IFC, IADB	Complies
Banker's Acceptances	"A-1" or higher short term ratings by two NRSROs; and "A" rated or higher long term debt by two NRSROs; 40% maximum; 5% per issuer; 180 days max maturity	Complies
Commercial Paper	"A-1" or higher short term ratings by two NRSROs; and "A" rated or higher long term debt by two NRSROs; 40% maximum; 5% per issuer; 270 days max maturity; Issuer is a corporation organized and operating in the U.S. with assets in excess of \$500 million	Complies
Negotiable Certificates of Deposit	"A" or higher long term ratings by two NRSROs; and/or "A-1" or higher short term ratings by two NRSROs; 30% maximum (includes CDARS); 5% per issuer	Complies
Corporate Medium Term Notes	"A" rated or better by two NRSROs; 30% maximum; 5% per issuer; Issued by corporations organized and operating within U.S. or by depository institutions licensed by the U.S. or any state and operating within the U.S.	Complies
Mutual Funds and Money Market Mutual Funds	Highest rating or "AAA" rated by two NRSROs; or SEC registered adviser with AUM >\$500 million and experience greater than 5 years; 20% maximum in Mutual Funds; 10% max per Mutual Fund; 20% maximum in Money Market Mutual Funds; 20% max per Money Market Mutual Fund	Complies
FDIC insured Time Deposits/ Certificates of Deposit	Amount per institution limited to the max covered under FDIC; 20% maximum (combination of FDIC insured and collateralized TDs/ CDs); 5% per issuer	Complies
Collateralized Time Deposits/ Certificates of Deposit	20% maximum (combination of FDIC insured and collateralized TDs/ CDs); 5% per issuer	Complies
Asset Backed Securities (ABS) and Mortgage Pass Throughs (MPTs)	"AA" rated or better by two NRSROs; "A" rated or higher for the issuer's debt by two NRSROs; 20% maximum; 5% per issuer in Asset Backed or Commercial Mortgage security issuer. No issuer limitation on any Mortgage security where the issuer is U.S. Treasury or Federal agency/GSE	Complies
Local Agency Investment Fund (LAIF)/ Local Government Investment Pools	Maximum permitted amount by LAIF	Complies
Repurchase Agreements	No limitation; 1 year maximum maturity; 102% collateralized	Complies
Prohibited	Inverse floaters; ranges notes; interest-only strips from mortgaged backed securities; zero interest accrual securities; Securities with maturity longer than 5 years (unless approved by the Board of Supervisors); Margin; Reverse Repurchase Agreements, Securities lending; Foreign currency denominated securities; Social and Environmental Concerns: Investments are discouraged in entities that receive a significant portion of their revenues from the manufacturer of tobacoo products, firearms, or weapons not used in our national defense.	Complies
Maximum Callables	20% max of callable securities (does not include "make whole call")	Complies
Maximum Per Issuer	5% max per issuer, unless otherwise specified in the policy	Complies
Maximum maturity	5 years maximum maturity	Complies

Holdings Report As of February 28, 2019

Account #70006



As of Febru

CUSIP	Security Description	Par Value/Units	Purchase Date Book Yield	Cost Value Book Value	Mkt Price Mkt YTM	Market Value Accrued Int.	% of Port. Gain/Loss	Moody/S&P Fitch	Maturity Duration
AGENCY									
3133782M2	FHLB Note 1.5% Due 3/8/2019	2,600,000.00	04/14/2016 0.99%	2,637,752.00 2,600,250.01	99.99 1.92%	2,599,688.00 18,741.67	1.09% (562.01)	Aaa / AA+ AAA	0.02 0.03
3137EADZ9	FHLMC Note 1.125% Due 4/15/2019	2,600,000.00	04/22/2016 1.09%	2,602,496.00 2,600,103.52	99.85 2.29%	2,596,035.00 11,050.00	1.08% (4,068.52)	Aaa / AA+ AAA	0.13 0.13
3130ABF92	FHLB Note 1.375% Due 5/28/2019	1,825,000.00	05/25/2017 1.37%	1,825,036.50 1,825,004.39	99.73 2.45%	1,820,087.10 6,482.55	0.76% (4,917.29)	Aaa / AA+ AAA	0.24 0.25
3130A8DB6	FHLB Note 1.125% Due 6/21/2019	2,600,000.00	06/07/2016 1.02%	2,608,372.00 2,600,846.27	99.59 2.44%	2,589,345.20 5,687.50	1.08% (11,501.07)	Aaa / AA+ AAA	0.31 0.31
3133EFW52	FFCB Note 1.15% Due 7/1/2019	2,400,000.00	04/05/2016 1.00%	2,411,640.00 2,401,202.44	99.58 2.40%	2,389,828.80 4,600.00	0.99% (11,373.64)	Aaa / AA+ AAA	0.34 0.34
3137EADK2	FHLMC Note 1.25% Due 8/1/2019	2,000,000.00	04/28/2015 1.34%	1,992,880.00 1,999,299.45	99.47 2.50%	1,989,460.00 2,083.33	0.83% (9,839.45)	Aaa / AA+ AAA	0.42 0.42
3135G0N33	FNMA Note 0.875% Due 8/2/2019	1,000,000.00	07/29/2016 0.93%	998,320.00 999,763.73	99.31 2.49%	993,141.00 704.86	0.41% (6,622.73)	Aaa / AA+ AAA	0.42 0.42
313380FB8	FHLB Note 1.375% Due 9/13/2019	660,000.00	10/30/2015 1.38%	659,795.40 659,971.58	99.39 2.51%	655,981.26 4,235.00	0.27% (3,990.32)	Aaa / AA+ NR	0.54 0.53
3137EADM8	FHLMC Note 1.25% Due 10/2/2019	2,000,000.00	04/29/2015 1.44%	1,983,422.00 1,997,794.39	99.26 2.51%	1,985,210.00 10,347.22	0.83% (12,584.39)	Aaa / AA+ AAA	0.59 0.58
3130ACM92	FHLB Note 1.5% Due 10/21/2019	2,525,000.00	10/27/2017 1.68%	2,516,415.00 2,522,213.74	99.33 2.55%	2,507,994.13 13,677.08	1.04% (14,219.61)	Aaa / AA+ AAA	0.64 0.64
3130AA3R7	FHLB Note 1.375% Due 11/15/2019	2,000,000.00	11/17/2016 1.39%	1,999,400.00 1,999,857.69	99.19 2.53%	1,983,722.00 8,097.22	0.83% (16,135.69)	Aaa / AA+ AAA	0.71 0.70
3135G0ZY2	FNMA Note 1.75% Due 11/26/2019	1,300,000.00	06/30/2015 1.62%	1,307,294.30 1,301,223.27	99.43 2.53%	1,292,588.70 6,003.47	0.54% (8,634.57)	Aaa / AA+ AAA	0.74 0.73
313381C94	FHLB Note 1.25% Due 12/13/2019	790,000.00	01/28/2016 1.33%	787,732.70 789,539.81	98.98 2.56%	781,950.69 2,139.58	0.32% (7,589.12)	Aaa / AA+ AAA	0.79 0.78
3135G0T29	FNMA Note 1.5% Due 2/28/2020	2,600,000.00	Various 1.52%	2,598,252.00 2,599,418.93	98.98 2.54%	2,573,402.00 325.00	1.07% (26,016.93)	Aaa / AA+ AAA	1.00 0.98
3133EHFL2	FFCB Note 1.55% Due 4/13/2020	1,450,000.00	04/27/2017 1.57%	1,449,014.00 1,449,626.94	98.88 2.57%	1,433,722.30 8,615.42	0.60% (15,904.64)	Aaa / AA+ AAA	1.12 1.10
3137EAEF2	FHLMC Note 1.375% Due 4/20/2020	1,800,000.00	04/19/2017 1.48%	1,794,258.00 1,797,820.55	98.70 2.53%	1,776,627.00 9,006.25	0.74% (21,193.55)	Aaa / AA+ AAA	1.14 1.12

Holdings Report

Account #70006



CUSIP	Security Description	Par Value/Units	Purchase Date Book Yield	Cost Value Book Value	Mkt Price Mkt YTM	Market Value Accrued Int.	% of Port. Gain/Loss	Moody/S&P Fitch	Maturity Duration
AGENCY									
3137EADR7	FHLMC Note 1.375% Due 5/1/2020	1,600,000.00	10/21/2015 1.38%	1,599,579.20 1,599,891.30	98.65 2.55%	1,578,432.00 7,333.33	0.66% (21,459.30)	Aaa / AA+ AAA	1.17 1.15
313383HU8	FHLB Note 1.75% Due 6/12/2020	1,700,000.00	07/28/2017 1.57%	1,708,449.00 1,703,784.70	99.00 2.54%	1,682,976.20 6,528.47	0.70% (20,808.50)	Aaa / AA+ NR	1.29 1.26
3130ACE26	FHLB Note 1.375% Due 9/28/2020	2,000,000.00	09/22/2017 1.65%	1,983,940.00 1,991,568.13	98.19 2.55%	1,963,826.00 11,687.50	0.82% (27,742.13)	Aaa / AA+ NR	1.58 1.54
3137EAEJ4	FHLMC Note 1.625% Due 9/29/2020	2,250,000.00	09/28/2017 1.67%	2,247,097.50 2,248,469.30	98.57 2.55%	2,217,721.50 15,437.50	0.93% (30,747.80)	Aaa / AA+ AAA	1.59 1.54
3137EAEK1	FHLMC Note 1.875% Due 11/17/2020	800,000.00	11/27/2017 1.95%	798,368.00 799,056.90	98.84 2.57%	790,720.00 4,333.33	0.33% (8,336.90)	Aaa / AA+ AAA	1.72 1.67
3130A3UQ5	FHLB Note 1.875% Due 12/11/2020	2,000,000.00	02/12/2018 2.32%	1,975,680.00 1,984,658.60	98.82 2.56%	1,976,334.00 8,333.33	0.82% (8,324.60)	Aaa / AA+ NR	1.79 1.74
3130A7CV5	FHLB Note 1.375% Due 2/18/2021	2,000,000.00	02/23/2016 1.43%	1,994,480.00 1,997,817.46	97.81 2.52%	1,956,288.00 993.06	0.81% (41,529.46)	Aaa / AA+ AAA	1.98 1.93
3135G0J20	FNMA Note 1.375% Due 2/26/2021	2,500,000.00	03/17/2016 1.52%	2,482,725.00 2,493,036.43	97.78 2.53%	2,444,407.50 477.43	1.01% (48,628.93)	Aaa / AA+ AAA	2.00 1.95
313379RB7	FHLB Note 1.875% Due 6/11/2021	2,400,000.00	08/30/2017 1.65%	2,419,562.40 2,411,808.32	98.44 2.58%	2,362,615.20 10,000.00	0.98% (49,193.12)	Aaa / AA+ AAA	2.28 2.21
3130A8QS5	FHLB Note 1.125% Due 7/14/2021	2,600,000.00	08/09/2016 1.25%	2,584,400.00 2,592,490.49	96.85 2.50%	2,518,063.60 3,818.75	1.05% (74,426.89)	Aaa / AA+ AAA	2.38 2.32
3137EADB2	FHLMC Note 2.375% Due 1/13/2022	2,000,000.00	07/30/2018 2.86%	1,968,440.00 1,973,766.69	99.53 2.54%	1,990,646.00 6,333.33	0.83% 16,879.31	Aaa / AA+ AAA	2.88 2.75
313378WG2	FHLB Note 2.5% Due 3/11/2022	3,000,000.00	04/09/2018 2.65%	2,983,650.00 2,987,363.31	99.84 2.55%	2,995,242.00 35,416.67	1.26% 7,878.69	Aaa / AA+ NR	3.03 2.87
3135G0T45	FNMA Note 1.875% Due 4/5/2022	2,900,000.00	06/21/2017 1.87%	2,901,218.00 2,900,788.08	98.04 2.54%	2,843,026.60 22,052.08	1.19% (57,761.48)	Aaa / AA+ AAA	3.10 2.97
313379Q69	FHLB Note 2.125% Due 6/10/2022	2,215,000.00	06/06/2018 2.81%	2,157,500.82 2,167,987.35	98.64 2.56%	2,184,802.91 10,590.47	0.91% 16,815.56	Aaa / AA+ AAA	3.28 3.13
313383WD9	FHLB Note 3.125% Due 9/9/2022	2,200,000.00	01/16/2019 2.66%	2,235,266.00 2,234,126.68	101.72 2.61%	2,237,846.60 32,847.22	0.94% 3,719.92	Aaa / AA+ AAA	3.53 3.28
313381BR5	FHLB Note 1.875% Due 12/9/2022	1,500,000.00	09/20/2018 3.01%	1,432,965.00 1,439,973.20	97.52 2.57%	1,462,800.00 6,406.25	0.61% 22,826.80	Aaa / AA+ AAA	3.78 3.60

Holdings Report

As of February 28, 2019



Account #70006

CUSIP	Security Description	Par Value/Units	Purchase Date Book Yield	Cost Value Book Value	Mkt Price Mkt YTM	Market Value Accrued Int.	% of Port. Gain/Loss	Moody/S&P Fitch	Maturity Duration
Total Agency		63,815,000.00	1.68%	63,645,400.82 63,670,523.65	2.49%	63,174,531.29 294,384.87	26.30% (495,992.36)	Aaa / AA+ AAA	1.52 1.47
0.0				,,			(/ /		
CASH									
90CHECK\$1	Checking Deposit Bank Account	24,227,398.32	Various 0.00%	24,227,398.32 24,227,398.32	1.00 0.00%	24,227,398.32 0.00	10.04% 0.00	NR / NR NR	0.00 0.00
90CASH\$00	Cash Custodial Cash Account	591,222.42	Various 0.00%	591,222.42 591,222.42	1.00 0.00%	591,222.42 0.00	0.25% 0.00	NR / NR NR	0.00 0.00
Total Cash		24,818,620.74	N/A	24,818,620.74 24,818,620.74	0.00%	24,818,620.74 0.00	10.28% 0.00	NR / NR NR	0.00 0.00
LAIF									
90LAIF\$00	Local Agency Investment Fund State Pool	65,000,000.00	Various 2.39%	65,000,000.00 65,000,000.00	1.00 2.39%	65,000,000.00 249,800.22	27.04% 0.00	NR / NR NR	0.00 0.00
Total LAIF		65,000,000.00	2.39%	65,000,000.00 65,000,000.00	2.39%	65,000,000.00 249,800.22	27.04% 0.00	NR / NR NR	0.00 0.00
	/ESTMENT POOL				4.00		c		
90CAMP\$00	California Asset Mgmt Program CAMP	15,500,000.00	Various 2.64%	15,500,000.00 15,500,000.00	1.00 2.64%	15,500,000.00 0.00	6.42% 0.00	NR / AAA NR	0.00 0.00
Total Local Gov	Investment Pool	15,500,000.00	2.64%	15,500,000.00 15,500,000.00	2.64%	15,500,000.00 0.00	6.42% 0.00	NR / AAA NR	0.00 0.00
MONEY MARK	ET FUND FI								
261908107	Dreyfus Trsy/Agcy Cash Management 521	734,014.60	Various 2.29%	734,014.60 734,014.60	1.00 2.29%	734,014.60 0.00	0.30% 0.00	Aaa / AAA NR	0.00 0.00
Total Money N	larket Fund Fl	734,014.60	2.29%	734,014.60 734,014.60	2.29%	734,014.60 0.00	0.30% 0.00	Aaa / AAA NR	0.00 0.00
NEGOTIABLE C		050.000.00	05/22/2042	050 000 00	100.00	050.000.00	0.200		0.00
89113XX33	Toronto Dominion NY Yankee CD 2.68% Due 5/24/2019	850,000.00	05/23/2018 2.68%	850,000.00 850,000.00	100.00 2.68%	850,000.00 17,781.06	0.36% 0.00	P-1 / A-1+ F-1+	0.23 0.23

Account #70006

Holdings Report

As of February 28, 2019



Maturity

Duration

0.76

0.75

0.60

0.59

0.61

0.60

1.20

1.18

1.52

1.47

1.91

1.85

2.39

2.34

3.13

3.00

3.55

3.38

2.07

1.99

0.01

0.01

Cost Value Mkt Price Market Value % of Port. Moody/S&P **Purchase Date** CUSIP **Security Description** Par Value/Units **Book Yield** Book Value Mkt YTM Accrued Int. Gain/Loss Fitch **NEGOTIABLE CD** Toronto Dominion Bank Yankee CD 11/29/2018 100.00 P-1 / A-1+ 89114MNQ6 2,000,000.00 2,000,000.00 2,000,000.00 0.84% 3.09% Due 12/2/2019 3.09% 0.00 F-1+ 3.09% 2,000,000.00 15,621.67 2,850,000.00 2,850,000.00 1.19% Aaa / AAA **Total Negotiable CD** 2,850,000.00 2.97% 2,850,000.00 2.97% 33,402.73 0.00 ΑΑΑ **SUPRANATIONAL** 459058DW0 Intl. Bank Recon & Development Note 1,750,000.00 01/31/2017 1,762,670.00 99.54 1,741,862.50 0.73% Aaa / AAA 1.875% Due 10/7/2019 1.60% 1,752,850.10 2.65% 13,125.00 (10,987.60)AAA 4581X0CX4 Inter-American Dev Bank Note 1,375,000.00 04/05/2017 1,371,741.25 98.84 1,359,056.88 0.57% Aaa / AAA 1.625% Due 5/12/2020 1.70% 1,373,732.39 2.61% 6,765.19 (14, 675.51)AAA 08/22/2017 0.82% 459058GA5 Intl. Bank Recon & Development Note 2,000,000.00 1,999,580.00 98.53 1,970,694.00 Aaa / AAA 1.625% Due 9/4/2020 1.63% 1,999,789.24 2.62% 15,979.17 (29,095.24)AAA 45950KCM0 International Finance Corp Note 720,000.00 01/18/2018 717,883.20 99.29 714,897.36 0.30% Aaa / AAA 2.25% Due 1/25/2021 2.35% 718,655.75 2.63% 1,620.00 (3,758.39)NR 11/29/2017 45950KCJ7 International Finance Corp Note 1,600,000.00 1,544,832.00 96.61 1,545,832.00 0.64% Aaa / AAA 1.125% Due 7/20/2021 2.12% 1,563,747.93 2.59% 2,050.00 (17, 915.93)NR 04/24/2018 4581X0CN6 Inter-American Dev Bank Note 1,500,000.00 1,434,810.00 97.44 1,461,604.50 0.61% Aaa / AAA 1.75% Due 4/14/2022 2.92% 1,448,711.80 2.61% 9,989.58 12,892.70 AAA 4581X0CZ9 Inter-American Dev Bank Note 05/04/2018 1,904,540.00 97.10 1,941,974.00 0.81% NR / NR 2,000,000.00 1.75% Due 9/14/2022 2.93% 1,922,371.21 2.61% 16,236.11 19,602.79 AAA 10,735,921.24 4.48% Aaa / AAA 10,736,056.45 **Total Supranational** 10.945.000.00 2.16% 10,779,858.42 2.62% 65.765.05 (43, 937.18)AAA TIME DEPOSIT 90MEND\$07 Savings Bank of Mendocino Coun Time 250,000.00 03/03/2018 250,000.00 100.00 250,000.00 0.10% NR / NR Deposit 0.35% 250,000.00 0.35% 62.33 0.00 NR 0.35% Due 3/3/2019

Account #70006

Holdings Report



CUSIP	Security Description	Par Value/Units	Purchase Date Book Yield	Cost Value Book Value	Mkt Price Mkt YTM	Market Value Accrued Int.	% of Port. Gain/Loss	Moody/S&P Fitch	Maturity Duration
TIME DEPOSIT	r								
90MEND\$08	Community First Credit Union Time Deposit 0.598% Due 3/20/2019	250,000.00	03/20/2018 0.60%	250,000.00 250,000.00	100.00 0.60%	250,000.00 36.86	0.10% 0.00	NR / NR NR	0.05 0.05
Total Time De	posit	500,000.00	0.47%	500,000.00 500,000.00	0.47%	500,000.00 99.19	0.21% 0.00	NR / NR NR	0.03 0.03
US CORPORAT	TE								
69371RN28	Paccar Financial Corp Note 1.3% Due 5/10/2019	1,725,000.00	05/10/2016 1.31%	1,724,637.75 1,724,976.78	99.75 2.56%	1,720,627.13 6,914.38	0.72% (4,349.65)	A1 / A+ NR	0.19 0.20
084670BL1	Berkshire Hathaway Note 2.1% Due 8/14/2019	1,500,000.00	03/16/2017 1.72%	1,513,185.00 1,502,498.53	99.73 2.69%	1,495,974.00 1,487.50	0.62% (6,524.53)	Aa2 / AA A+	0.46 0.46
17275RBG6	Cisco Systems Note 1.4% Due 9/20/2019	1,800,000.00	03/28/2017 1.73%	1,785,780.00 1,796,803.26	99.31 2.65%	1,787,538.60 11,270.00	0.75% (9,264.66)	A1 / AA- NR	0.56 0.55
24422ETJ8	John Deere Capital Corp Note 1.25% Due 10/9/2019	1,700,000.00	09/27/2016 1.43%	1,691,160.00 1,698,222.39	99.18 2.61%	1,686,034.50 8,381.94	0.70% (12,187.89)	A2 / A A	0.61 0.60
037833AX8	Apple Inc Note 1.55% Due 2/7/2020	1,850,000.00	Various 1.54%	1,852,225.00 1,850,129.16	98.93 2.72%	1,830,282.70 1,752.36	0.76% (19,846.46)	Aa1 / AA+ NR	0.94 0.92
22160KAG0	Costco Wholesale Corp Note 1.75% Due 2/15/2020	1,700,000.00	11/01/2016 1.57%	1,709,894.00 1,702,898.83	99.12 2.68%	1,684,975.40 1,322.22	0.70% (17,923.43)	Aa3 / A+ A+	0.96 0.95
747525AD5	Qualcomm Inc Note 2.25% Due 5/20/2020	1,700,000.00	10/06/2016 1.67%	1,734,408.00 1,711,661.07	99.14 2.96%	1,685,463.30 10,731.25	0.70% (26,197.77)	A2 / A- NR	1.22 1.19
437076BQ4	Home Depot Note 1.8% Due 6/5/2020	200,000.00	06/12/2017 1.77%	200,150.00 200,063.81	98.94 2.66%	197,870.20 860.00	0.08% (2,193.61)	A2 / A A	1.27 1.24
458140AQ3	Intel Corp Note 2.45% Due 7/29/2020	1,750,000.00	01/24/2017 2.00%	1,776,775.00 1,760,802.11	99.70 2.66%	1,744,816.50 3,811.11	0.72% (15,985.61)	A1 / A+ A+	1.42 1.38
857477AS2	State Street Bank Note 2.55% Due 8/18/2020	1,590,000.00	12/11/2017 2.19%	1,604,993.70 1,598,209.01	99.58 2.84%	1,583,277.48 1,464.13	0.66% (14,931.53)	A1 / A AA-	1.47 1.43
02665WAZ4	American Honda Finance Note 2.45% Due 9/24/2020	1,800,000.00	02/14/2017 2.25%	1,812,492.00 1,805,443.28	99.42 2.83%	1,789,495.20 19,232.50	0.75% (15,948.08)	A2 / A NR	1.57 1.51

Holdings Report

Account #70006



CUSIP	Security Description	Par Value/Units	Purchase Date Book Yield	Cost Value Book Value	Mkt Price Mkt YTM	Market Value Accrued Int.	% of Port. Gain/Loss	Moody/S&P Fitch	Maturity Duration
US CORPORATE	E								
594918BG8	Microsoft Callable Note Cont. 10/03/20 2% Due 11/3/2020	2,000,000.00	12/03/2015 2.01%	1,999,240.00 1,999,740.02	98.98 2.62%	1,979,698.00 13,111.11	0.83% (20,042.02)	Aaa / AAA AA+	1.68 1.63
44932HAG8	IBM Credit Corp Note 2.65% Due 2/5/2021	1,500,000.00	02/12/2018 2.72%	1,496,880.00 1,497,970.71	99.47 2.93%	1,492,053.00 2,870.83	0.62% (5,917.71)	A1/A A	1.94 1.87
06406FAB9	Bank of NY Mellon Corp Callable Note Cont 4/3/2021 2.05% Due 5/3/2021	1,700,000.00	12/13/2016 2.50%	1,668,771.00 1,684,492.92	98.20 2.90%	1,669,479.90 11,423.06	0.70% (15,013.02)	A1 / A AA-	2.18 2.10
808513AW5	Charles Schwab Corp Callable Note Cont 4/21/2021 3.25% Due 5/21/2021	1,775,000.00	Various 3.05%	1,784,554.00 1,782,088.28	101.04 2.75%	1,793,506.15 16,024.31	0.75% 11,417.87	A2 / A A	2.23 2.04
68389XBK0	Oracle Corp Callable Note Cont 8/01/21 1.9% Due 9/15/2021	1,800,000.00	10/25/2017 2.20%	1,779,786.00 1,786,766.17	97.70 2.84%	1,758,528.00 15,770.00	0.74% (28,238.17)	A1 / AA- A	2.55 2.44
91159HHP8	US Bancorp Callable Cont 12/23/2021 2.625% Due 1/24/2022	890,000.00	01/19/2017 2.66%	888,469.20 889,111.36	99.57 2.78%	886,181.01 2,401.15	0.37% (2,930.35)	A1 / A+ AA-	2.91 2.77
74005PBA1	Praxair Callable Note Cont 11/15/2021 2.45% Due 2/15/2022	1,750,000.00	03/09/2018 2.96%	1,717,222.50 1,725,285.54	98.50 2.98%	1,723,772.75 1,905.56	0.72% (1,512.79)	A2 / A NR	2.97 2.83
91159HHC7	US Bancorp Callable Note Cont 2/15/2022 3% Due 3/15/2022	1,000,000.00	04/12/2018 3.05%	997,970.00 998,423.16	100.07 2.97%	1,000,718.00 13,833.33	0.42% 2,294.84	A1 / A+ AA-	3.04 2.85
911312BC9	UPS Callable Note Cont 4/16/2022 2.35% Due 5/16/2022	1,240,000.00	04/10/2018 2.99%	1,209,632.40 1,216,193.43	98.42 2.87%	1,220,426.60 8,499.17	0.51% 4,233.17	A1 / A+ NR	3.21 3.05
Total US Corporate		30,970,000.00	2.13%	30,948,225.55 30,931,779.82	2.77%	30,730,718.42 153,065.91	12.80% (201,061.40)	A1/A+ A+	1.61 1.54
US TREASURY									
912828SX9	US Treasury Note 1.125% Due 5/31/2019	2,000,000.00	04/28/2015 1.21%	1,993,444.20 1,999,600.42	99.66 2.46%	1,993,282.00 5,625.00	0.83% (6,318.42)	Aaa / AA+ AAA	0.25 0.25
912828TC4	US Treasury Note 1% Due 6/30/2019	2,000,000.00	Various 1.20%	1,986,251.82 1,998,734.33	99.51 2.47%	1,990,156.00 3,314.92	0.83% (8,578.33)	Aaa / AA+ AAA	0.33 0.33
912828UB4	US Treasury Note 1% Due 11/30/2019	2,000,000.00	12/04/2015 1.56%	1,957,194.20 1,991,927.88	98.85 2.55%	1,977,032.00 5,000.00	0.82% (14,895.88)	Aaa / AA+ AAA	0.75 0.74
912828UL2	US Treasury Note 1.375% Due 1/31/2020	1,250,000.00	02/13/2018 2.15%	1,231,396.48 1,241,269.86	98.95 2.54%	1,236,816.25 1,376.90	0.51% (4,453.61)	Aaa / AA+ AAA	0.92 0.91

Holdings Report

Account #70006



CUSIP	Security Description	Par Value/Units	Purchase Date Book Yield	Cost Value Book Value	Mkt Price Mkt YTM	Market Value Accrued Int.	% of Port. Gain/Loss	Moody/S&P Fitch	Maturity Duration
US TREASURY									
9128284C1	US Treasury Note 2.25% Due 3/31/2020	3,000,000.00	04/24/2018 2.49%	2,986,757.81 2,992,572.37	99.68 2.55%	2,990,391.00 28,186.81	1.25% (2,181.37)	Aaa / AA+ AAA	1.09 1.05
912828VA5	US Treasury Note 1.125% Due 4/30/2020	2,600,000.00	Various 1.44%	2,572,789.96 2,590,828.99	98.38 2.54%	2,557,851.40 9,831.26	1.06% (32,977.59)	Aaa / AA+ AAA	1.17 1.14
912828L65	US Treasury Note 1.375% Due 9/30/2020	2,500,000.00	12/30/2015 1.79%	2,452,449.78 2,484,131.66	98.18 2.56%	2,454,395.00 14,354.40	1.02% (29,736.66)	Aaa / AA+ AAA	1.59 1.54
912828L99	US Treasury Note 1.375% Due 10/31/2020	2,600,000.00	04/14/2016 1.20%	2,619,508.71 2,607,168.86	98.08 2.56%	2,550,132.00 11,949.59	1.06% (57,036.86)	Aaa / AA+ AAA	1.67 1.63
912828P87	US Treasury Note 1.125% Due 2/28/2021	2,400,000.00	Various 1.45%	2,368,765.85 2,384,994.88	97.28 2.53%	2,334,655.20 73.37	0.97% (50,339.68)	Aaa / AA+ AAA	2.00 1.96
912828D72	US Treasury Note 2% Due 8/31/2021	2,400,000.00	12/28/2016 2.01%	2,398,508.04 2,399,200.67	98.78 2.51%	2,370,655.20 130.43	0.98% (28,545.47)	Aaa / AA+ AAA	2.51 2.42
912828U81	US Treasury Note 2% Due 12/31/2021	1,000,000.00	01/30/2018 2.40%	984,960.94 989,104.57	98.68 2.48%	986,836.00 3,314.92	0.41% (2,268.57)	Aaa / AA+ AAA	2.84 2.73
9128282P4	US Treasury Note 1.875% Due 7/31/2022	3,000,000.00	12/28/2018 2.53%	2,932,851.56 2,935,931.76	97.96 2.50%	2,938,944.00 4,506.22	1.22% 3,012.24	Aaa / AA+ AAA	3.42 3.28
Total US Treas	sury	26,750,000.00	1.78%	26,484,879.35 26,615,466.25	2.52%	26,381,146.05 87,663.82	10.97% (234,320.20)	Aaa / AA+ AAA	1.58 1.53
TOTAL PORTF	0110	241,882,635.34	1.86%	241,217,197.51 241,400,263.48	2.26%	240,424,952.34 884,181.79	100.00% (975,311.14)	Aa1 / AA+ AAA	0.88 0.85
TOTAL MARK	ET VALUE PLUS ACCRUED					241,309,134.13			